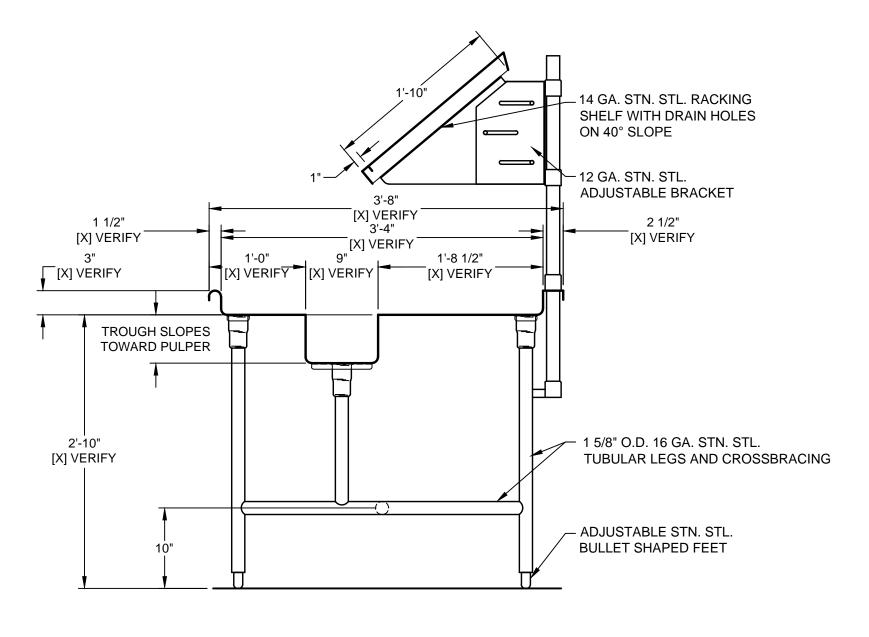


PLAN VIEW SCALE: 1/2" = 1'-0"

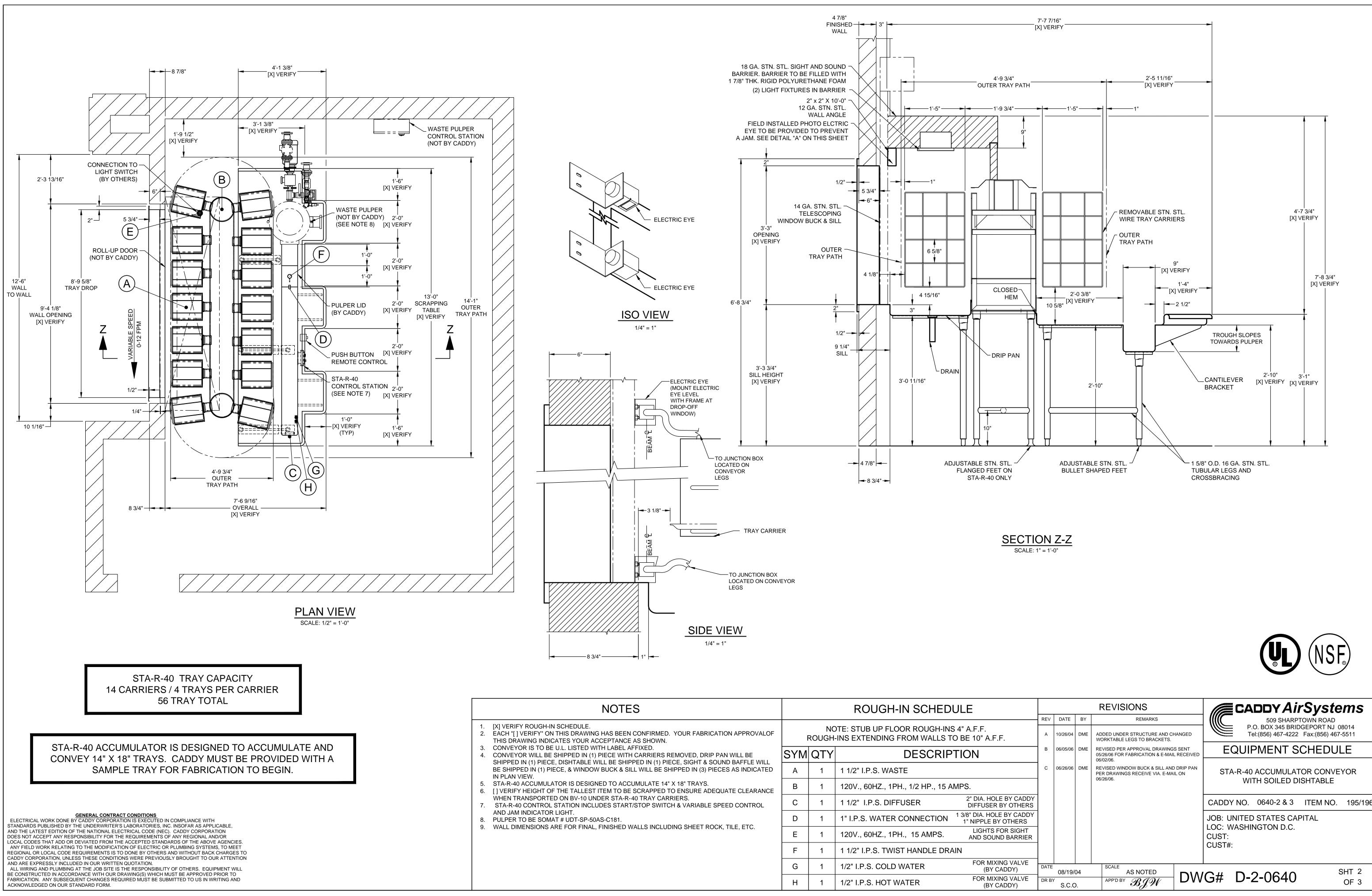
<u>GENERAL CONTRACT CONDITIONS</u> ELECTRICAL WORK DONE BY CADDY CORPORATION IS EXECUTED IN COMPLIANCE WITH STANDARDS PUBLISHED BY THE UNDERWRITER'S LABORATORIES, INC. INSOFAR AS APPLICABLE, AND THE LATEST EDITION OF THE NATIONAL ELECTRICAL CODE (NEC). CADDY CORPORATION DOES NOT ACCEPT ANY RESPONSIBILITY FOR THE REQUIREMENTS OF ANY REGIONAL AND/OR LOCAL CODES THAT ADD OR DEVIATED FROM THE ACCEPTED STANDARDS OF THE ABOVE AGENCIES. ANY FIELD WORK RELATING TO THE MODIFICATION OF ELECTRIC OR PLUMBING SYSTEMS, TO MEET REGIONAL OR LOCAL CODE REQUIREMENTS IS TO DONE BY OTHERS AND WITHOUT BACK CHARGES TO CADDY CORPORATION, UNLESS THESE CONDITIONS WERE PREVIOUSLY BROUGHT TO OUR ATTENTION AND ARE EXPRESSLY INCLUDED IN OUR WRITTEN QUOTATION. ALL WIRING AND PLUMBING AT THE JOB SITE IS THE RESPONSIBILITY OF OTHERS. EQUIPMENT WILL BE CONSTRUCTED IN ACCORDANCE WITH OUR DRAWING(S) WHICH MUST BE APPROVED PRIOR TO FABRICATION. ANY SUBSEQUENT CHANGES REQUIRED MUST BE SUBMITTED TO US IN WRITING AND ACKNOWLEDGED ON OUR STANDARD FORM.



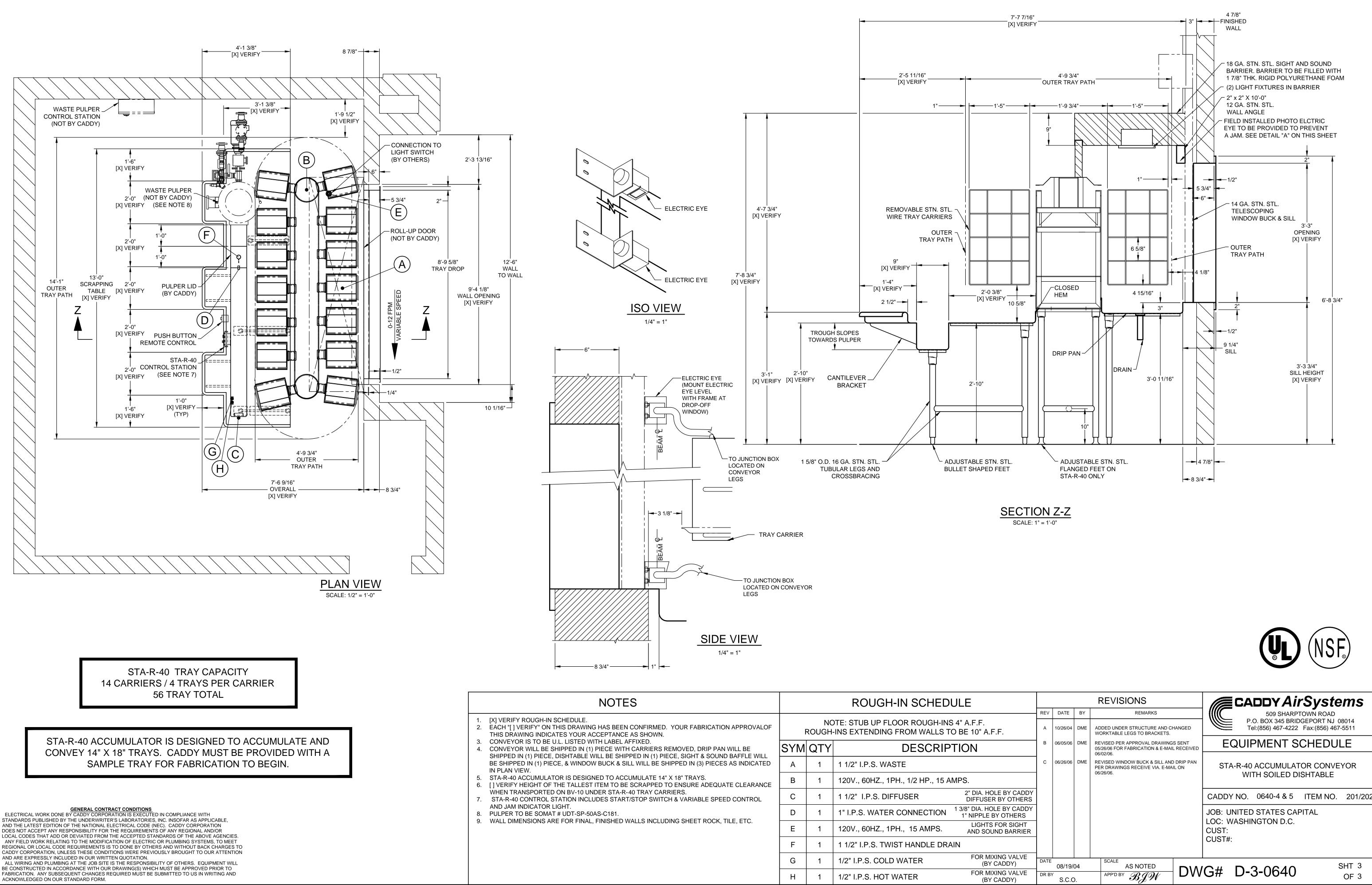
NOTES	ROUGH-IN SCHEDULE					REVISIONS				CADDY AirSystems		
X] VERIFY ROUGH-IN SCHEDULE. EACH "[] VERIFY" ON THIS DRAWING HAS BEEN CONFIRMED. YOUR FABRICATION APPROVAL OF THIS DRAWING INDICATES YOUR ACCEPTANCE AS SHOWN.	NOTE: STUB UP FLOOR ROUGH-INS 4" A.F.F.					DATE	TE BY	REMARKS		509 SHARPTOWN ROAD P.O. BOX 345 BRIDGEPORT NJ 08014		
						9/17/04 BAH 6/05/06 DME	DME		SENT			
	SYM	QTY	DESCRIPTION			6/26/06			-	EQUIPMENT SCHEDULE		
PULPER TO BE SOMAT #UDT-SP-50AS & HE-9S.	A	2		E BY CADDY BY OTHERS					SCRAPPING TABLE WITH			
	В	2	1" I.P.S. WATER CONNECTION 1 3/8" DIA. HC	LE BY CADDY BY OTHERS					TROUGH AND OVERSHELF			
	C	2	1 1/2" I.P.S. TWIST HANDLE DRAIN						CADDY NO. 0640-1 ITEM NO. 183			
									JOB: UNITED STATES CAPITAL LOC: WASHINGTON D.C. CUST:			
									CUST#:			
					DATE			SCALE AS NOTED				
					08/19/04 DR BY S.C.O.			APP'D BY BJW DW		G# D-1-0640 OF 3		

SECTION Z-Z SCALE: 1" = 1'-0"





NOTES	ROUGH-IN SCHEDULE						
RIFY ROUGH-IN SCHEDULE. "[] VERIFY" ON THIS DRAWING HAS BEEN CONFIRMED. YOUR FABRICATION APPROVALOF DRAWING INDICATES YOUR ACCEPTANCE AS SHOWN.	NOTE: STUB UP FLOOR ROUGH-INS 4" A.F.F. ROUGH-INS EXTENDING FROM WALLS TO BE 10" A.F.F.						
EYOR IS TO BE U.L. LISTED WITH LABEL AFFIXED. EYOR WILL BE SHIPPED IN (1) PIECE WITH CARRIERS REMOVED, DRIP PAN WILL BE PED IN (1) PIECE, DISHTABLE WILL BE SHIPPED IN (1) PIECE, SIGHT & SOUND BAFFLE WILL IIPPED IN (1) PIECE, & WINDOW BUCK & SILL WILL BE SHIPPED IN (3) PIECES AS INDICATED AN VIEW.	SYM	QTY	DESCRIPTION				
	A	1	1 1/2" I.P.S. WASTE				
-40 ACCUMULATOR IS DESIGNED TO ACCUMULATE 14" X 18" TRAYS. RIFY HEIGHT OF THE TALLEST ITEM TO BE SCRAPPED TO ENSURE ADEQUATE CLEARANCE	В	1	120V., 60HZ., 1PH., 1/2 HP., 15 A	., 15 AMPS.			
I TRANSPORTED ON BV-10 UNDER STA-R-40 TRAY CARRIERS. R-40 CONTROL STATION INCLUDES START/STOP SWITCH & VARIABLE SPEED CONTROL		1	1 1/2" I.P.S. DIFFUSER	2" DIA. HOLE BY CADDY DIFFUSER BY OTHERS			
AM INDICATOR LIGHT. ER TO BE SOMAT # UDT-SP-50AS-C181.	D	1	1" I.P.S. WATER CONNECTION	1 3/8" DIA. HOLE BY CADDY 1" NIPPLE BY OTHERS			
IMENSIONS ARE FOR FINAL, FINISHED WALLS INCLUDING SHEET ROCK, TILE, ETC.	E	1	120V., 60HZ., 1PH., 15 AMPS.	LIGHTS FOR SIGHT AND SOUND BARRIER			
	F	1	1 1/2" I.P.S. TWIST HANDLE DRA	IN			
	G	1	1/2" I.P.S. COLD WATER	FOR MIXING VALVE (BY CADDY)			
				FOR MIXING VALVE			



NOTES	ROUGH-IN SCHEDULE							
COUGH-IN SCHEDULE. RIFY" ON THIS DRAWING HAS BEEN CONFIRMED. YOUR FABRICATION APPROVALOF NG INDICATES YOUR ACCEPTANCE AS SHOWN.	NOTE: STUB UP FLOOR ROUGH-INS 4" A.F.F. ROUGH-INS EXTENDING FROM WALLS TO BE 10" A.F.F.							
IS TO BE U.L. LISTED WITH LABEL AFFIXED. WILL BE SHIPPED IN (1) PIECE WITH CARRIERS REMOVED, DRIP PAN WILL BE (1) PIECE, DISHTABLE WILL BE SHIPPED IN (1) PIECE, SIGHT & SOUND BAFFLE WILL	SYM	QTY	DESCRIPTION					
IN (1) PIECE, & WINDOW BUCK & SILL WILL BE SHIPPED IN (3) PIECES AS INDICATED W.	А	1	1 1/2" I.P.S. WASTE					
CUMULATOR IS DESIGNED TO ACCUMULATE 14" X 18" TRAYS. EIGHT OF THE TALLEST ITEM TO BE SCRAPPED TO ENSURE ADEQUATE CLEARANCE	В	1	120V., 60HZ., 1PH., 1/2 HP., 15 AMPS.					
ISPORTED ON BV-10 UNDER STA-R-40 TRAY CARRIERS. ONTROL STATION INCLUDES START/STOP SWITCH & VARIABLE SPEED CONTROL	С	1	1 1/2" I.P.S. DIFFUSER	2" DIA. HOLE BY CADDY DIFFUSER BY OTHERS				
DICATOR LIGHT. BE SOMAT # UDT-SP-50AS-C181. ICIONS ADE FOR FINAL ENVILLED WALLS INCLUDING SUFET ROCK, THE FTO	D	1	1" I.P.S. WATER CONNECTION	1 3/8" DIA. HOLE BY CADDY 1" NIPPLE BY OTHERS				
ISIONS ARE FOR FINAL, FINISHED WALLS INCLUDING SHEET ROCK, TILE, ETC.	E	1	120V., 60HZ., 1PH., 15 AMPS.	LIGHTS FOR SIGHT AND SOUND BARRIER				
	F	1	1 1/2" I.P.S. TWIST HANDLE DRAII	N				
	G	1	1/2" I.P.S. COLD WATER	FOR MIXING VALVE (BY CADDY)				

DATE	08/19/	04	S	CALE	S NOTED	/G#	3-0640	SHT 3
DR BY	Ś.C.C).	AI	PP'D BY	BJN	G#	5-0040	OF 3